### Monday, May 6, 2019

- You need a pencil and your sketchbook; ALL else to the front of room.
- Complete warm-up.

Today, we will:


- 1, 4: Weaving
- 2: Mask Décor
- 5: Op Art Project
- 6: Mask Décor

# Answer in 2-3 COMPLETE sentences. What is the focal point of this painting? How did the artist

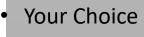
#### emphasize it? SB8 and 9: Due 5/8 or 9

#### Moving object

- Draw something that's appears to be moving (cars, animals, people, etc.)
- Be creative!
- Fill the page
- Shade/Color



#### **Free Sketch**



- Fill the page
- Shade/Color
- School Appropriate



<ul> <li>Tuesday, May 7, 2019</li> <li>You need a pencil and your sketchbook; ALL else to the front of room.</li> <li>Complete warm-up.</li> </ul>	Answer in 2-3 COMPLETE sentences. What do you think this painting is about? Why do you think so?	
Today, we will: 1, 4: Weaving 2: 5: Op Art Décor	<ul> <li>SB8 and 9: Due 5/8</li> <li>Moving object</li> <li>Draw something that's appears to be moving (cars, animals,</li> </ul>	<ul> <li>Free Sketch</li> <li>Your Choice</li> <li>Fill the page</li> </ul>
6: Mask Decor	<ul><li>e creative!</li></ul>	<ul> <li>Shade/Color</li> <li>School Appropriate</li> </ul>

Fill the page •

• Shade/Color


## Wednesday, May 8, 2019


- Turn in sketchbook to bin on front table.
- Clear table. All "stuff" to front.

Today, we will:

Work on COIL POTS
 Optical Illusion project

## Can you solve the following visual puns?






### SB10: Due 5/15

#### Bridge drawing

- Draw a bridge over a small body of water (ex. A bathtub, pool, puddle)
- Add details, shading or color
- Fill the page




## Thursday, May 9, 2019


- Turn in sketchbook to bin on front table.
- Clear table. All "stuff" to front.

Today, we will:

2: Work on COIL pots4: Weaving—finish today6: Mask Decor

### Can you solve the following visual puns?






### SB10: Due 5/16

#### Bridge drawing

- Draw a bridge over a small body of water (ex. A bathtub, pool, puddle)
- Add details, shading or color
- Fill the page



<ul> <li>Friday, May 10, 2019</li> <li>Collect sketchbook.</li> <li>You need a pencil and your sketchbook.</li> <li>Complete warm-up.</li> </ul>	Warm up: Answer in 2-3 COMPLETE sentences.This sculpture has the principle of CONTRAST. What is contrast? Which ELEMENTS did the artist contrast?
Today, we will:	SB10: Due 5/15 or 16 Bridge drawing
<ol> <li>1, 2: Complete Coil pots, other projects</li> <li>4: Introduce Op Art</li> <li>5: Introduce Weaving</li> <li>6: Work on Mask Decor</li> </ol>	<ul> <li>Draw a bridge over a small body of water (ex. A bathtub, pool, puddle)</li> <li>Add details, shading or color</li> <li>Fill the page</li> </ul>

BURNSIDE BRIDGE